msi

Shout out for MSI

Redemption Process

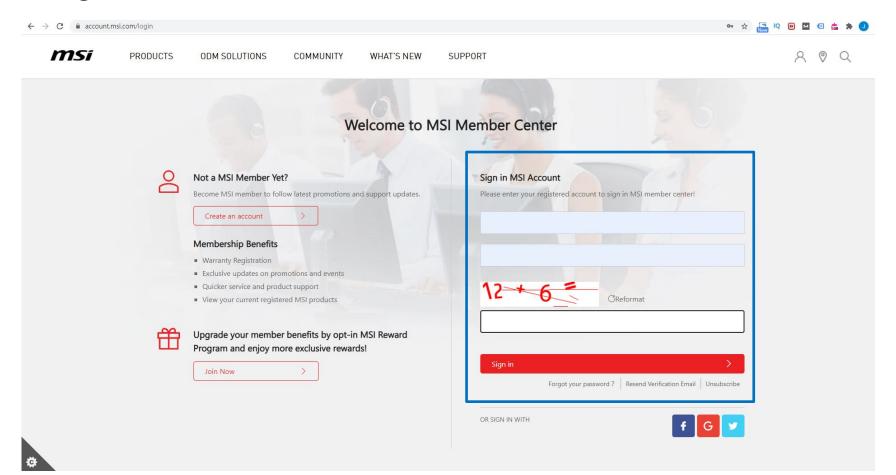




Step 1: Register your Product

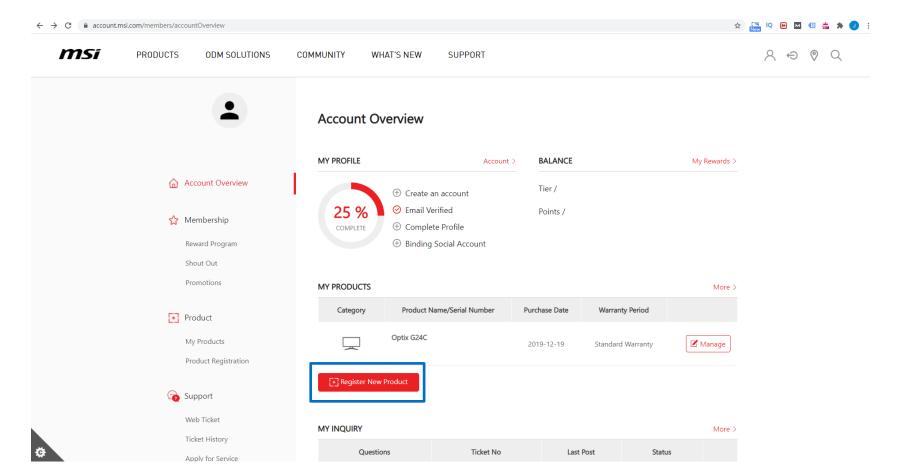
Login to MSI Member Center





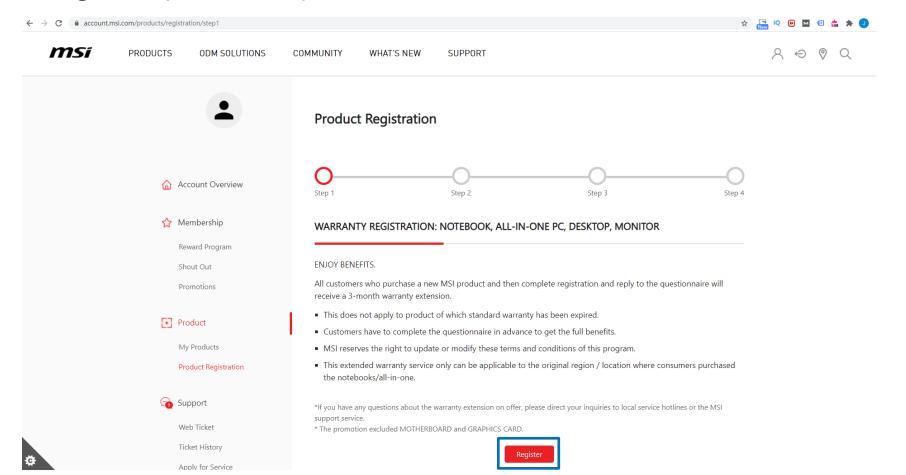
Register your MSI product





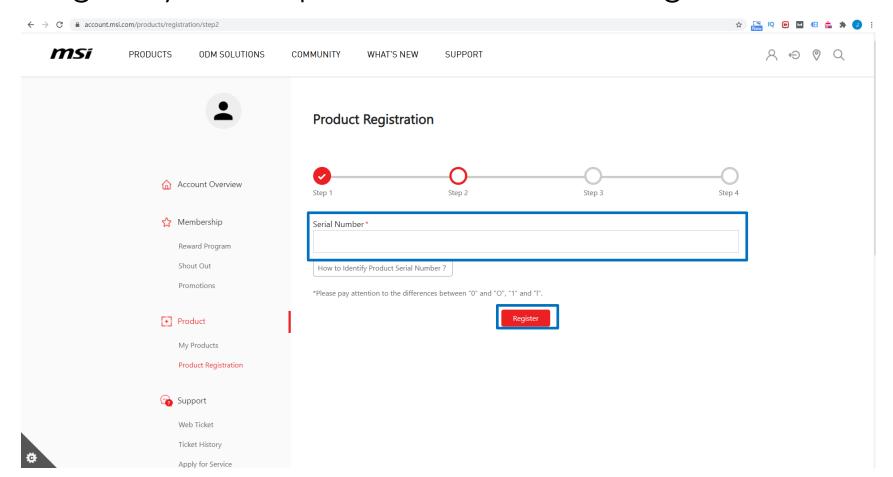
Register your MSI product





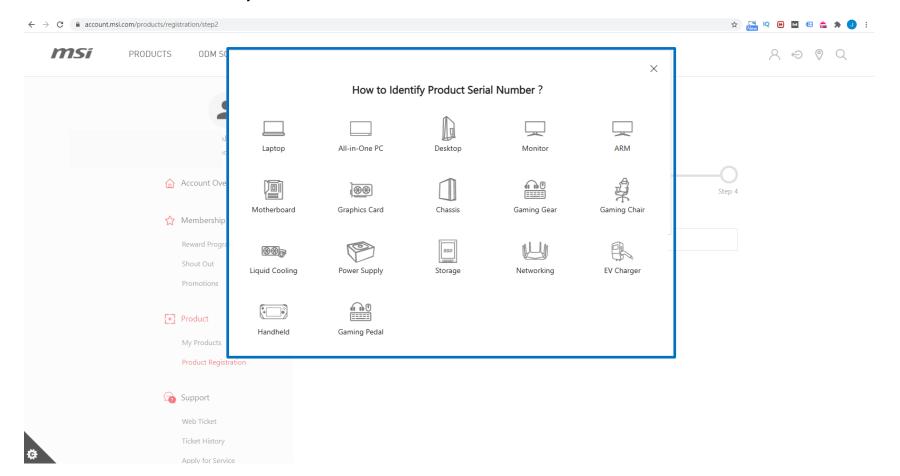


Register your MSI product - SN number registration



How to Identify Product Serial Number?





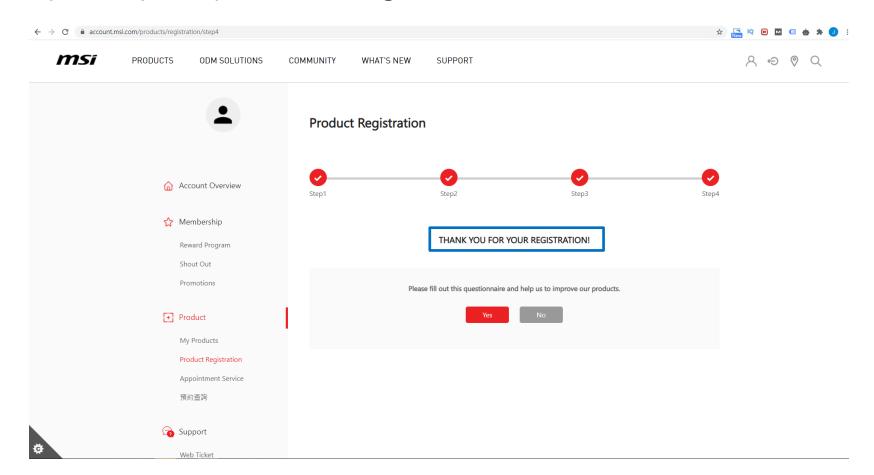




PRODUCTS ODM SOLUTIONS	COMMUNITY WHAT'S NEW SUPPORT	A ⊕ Ø Q
(1)	Product Registration	
	Step 1 Step 2 Step 3 Step 3)
☆ Membership Reward Program Shout Out Promotions	Product Type " Monitor Product Name " Optit MAG274R	
Product My Products Product Registration Appointment Service 策約會類	Opin Wender* 956 3CA7EA 023 Serial Number* CA7/9230210188]
Support Web Ticket Ticket History Apply for Service	Region / Location * Czech Republic Store Name * Alza cz a s.]
Repair Inquiry Live Chat	Purchase Date * 2021-04-07 Where did you purchase the product * ☐ Retail store ● Online retailer ☐ Reseller	
My Profile Login Management Change Password Subscribe	Invoice Upload* Invoice must show product model, invoice date, and shop/vend	lor name
unidare more	The invoice should include the model name, invoice date, and invoice number. Captcha* 24 + 2 = CReformat Captcha Next	

Complete your product registration



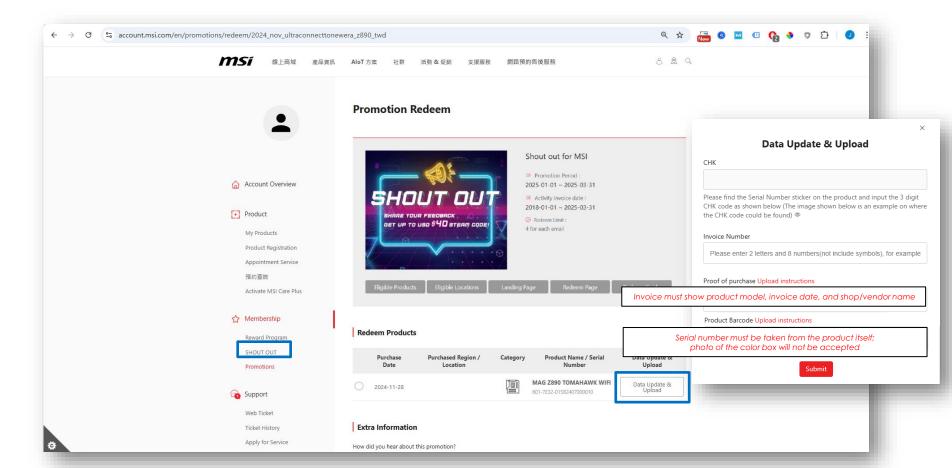




Step 2: Participate Shout out

Shout out





Submit your product review



Extra Information	
Username on the e-tailer *	
Your name on etailer	
Title of the review *	
Title of your review	
Content of the review *	
Your review	
url.*	
Etailer review link	
How did you hear about this promotion? MSI official website MSI Member Center Social media (Facebook, Twitter, Instagram, etc.) Email newsletter Recommendation from media/ influencer Community Forum Online store website Internet Advertisement Internet search Magazine or Newspaper Promotional flyer Offline store	
Recommendation from friends or colleagues Recommendation from store staff	

*Purchase region must be the same country where you lives.

*Shout out is not allow parallel import.

Success





☆ Membership

Reward Program

Shout Out

Promotions

Product

My Products

Product Registration

Support Support

Web Ticket

Ticket History

Message

Success

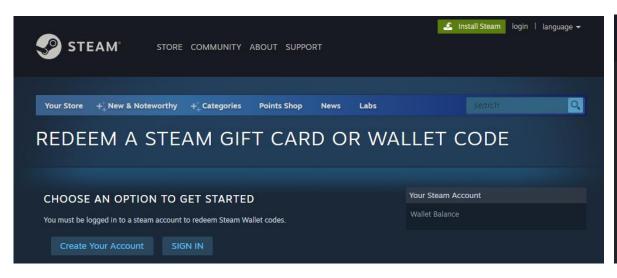


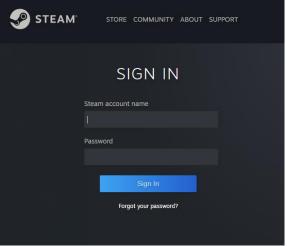
How to activate/redeem a wallet code in steam



Where you activate/redeem a wallet code in steam

- STEP 1:
- https://store.steampowered.com/account/redeemwalletcode
- STEP 2: SIGN IN







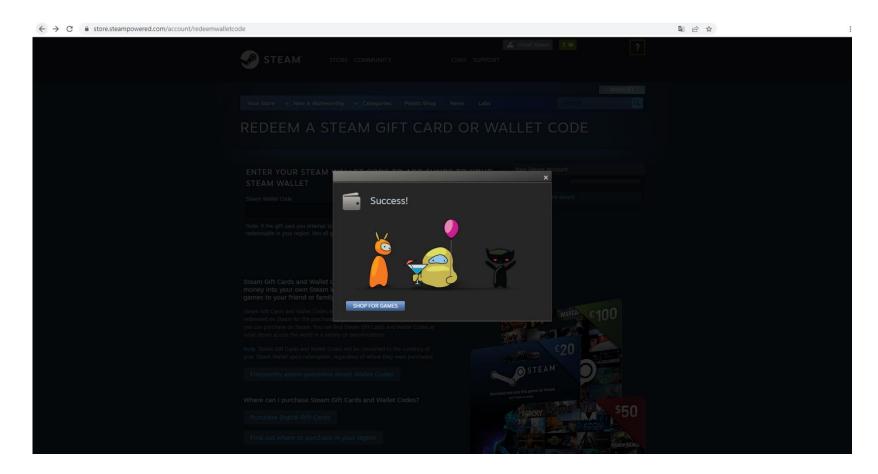
Where you activate/redeem a wallet code in steam

STEP 3: add your steam wallet code
If you received more than one code, please add in separate



Success









Keys look like the following: AAAAA-BBBBBB-CCCCC

***Steam wallet code contains 15 characters





FAQs



Why there is no any relative promotion appears in my member center account?

- 1. Check if your product is eligible model
- 2. Check if your invoice is in eligible period
- 3. Make sure the country you live is in the eligible country for the promotion

What should I do if I received an email inform me that my claim was incomplete?

Please make sure that you had provide:

- 1. Invoice/purchase proof which include purchase date, purchase store, and purchase model
- 2. SN number picture that on the product itself, not on the package

How long does it takes to process the application and when will I receive my gift?

All applications might take up:

*Digital code - 7~14 working days to be verified.

Why am I not receive any email after my participation?

If you have not received an email, please check your spam folder and deactivate your email filter.

msi

NEXT-LEVEL ALPC









Official Partner







